

- World-wide applicable
- Reception and processing of the GPStime signal (UTC)
- Output signal is a DCF-time-telegram which corresponds to a user-defined Time zone. The adjustments can be done by dipswitches:
 - => summertime (active/deactive)
 - => time shift relative GMT (GMT -15 to GMT +15)
- The initial state of the dip-switches results in an output signal identical to the DCF time-signal of the FU 20.00 pro (summertime active / GMT +1)

- Up to 10 time switches can be connected to one radio receiver (FU xx.00 pro)
- Time and date are automatically transfered to the time switch
- Control LED
- Compact housing
- Simple mounting, wall fixed rotatable
- Connection wire specifications: 3-wire, no shield, variable core cross-section
- max. length of wire between receiver and time switches 200 m

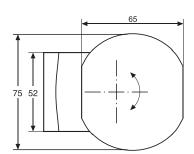
Accessories



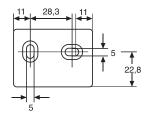
Radio receivers GPS-Time FU 3x.00 pro for wall mounting

Technical data

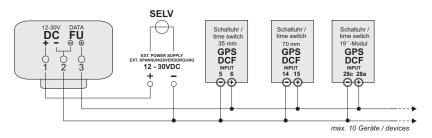
Power Supply	12-30 VDC
	external power supply
Power consumption	\varnothing 30 mA at 12 V / 15 mA at 30 V
Output signal	DCF time telegram (no weather data)
•	Polarity output signal LOW active
	via Open Collector:
	U _{max} 50 VDC
	I _{max} 80 mA
	Max. output power 200 mW
	Output voltage LOW 2.5 VDC
Operation indicator	flashing LED on receiving
Consequence of an interference with reception	time switches use their quartz as time base
Antenna	GPS receiver
Permitted ambient temperature	−30°…+55°C
Housing	self-extinguishing thermoplastic
Mounting	Wall
Type of protection	IP 54 (DIN EN 60529)
Recommended cable	3-wire
	Shielded / Section 0.33 up to 2.5 m ²



31



Connection diagram



Order number	Version
FU 30.00 pro	without power supply
FU 35.00 pro	power supply for DIN-rail mounting included / 17,5 mm width and 12 VDC output (NT 08.12 pro)

Housing colour